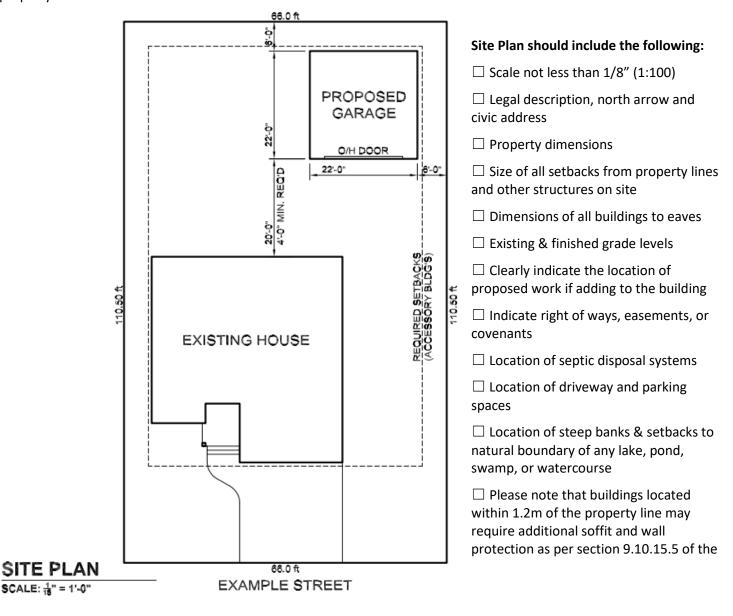


## SAMPLE PLANS

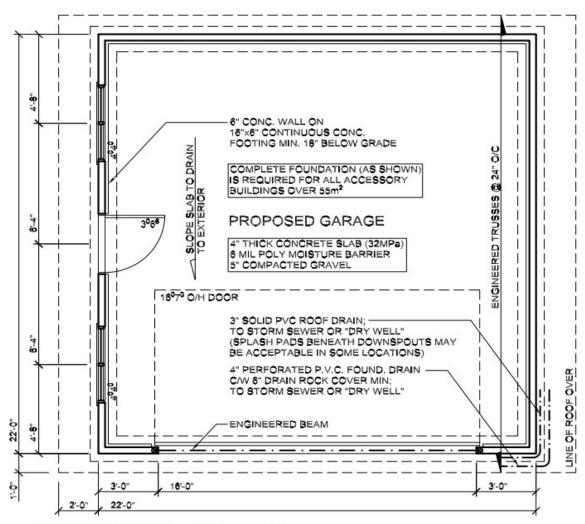
The attached sample plans are included as an example of the expected level of detail & information required for a building permit application and should not be reproduced for inclusion with your application.

Confirm required setbacks and maximum lot coverage for all buildings with the appropriate zoning bylaw for your property.



<sup>\*</sup> A survey by a British Columbia Land Surveyor (BCLS) may be required.





## FOUNDATION / FLOOR PLAN

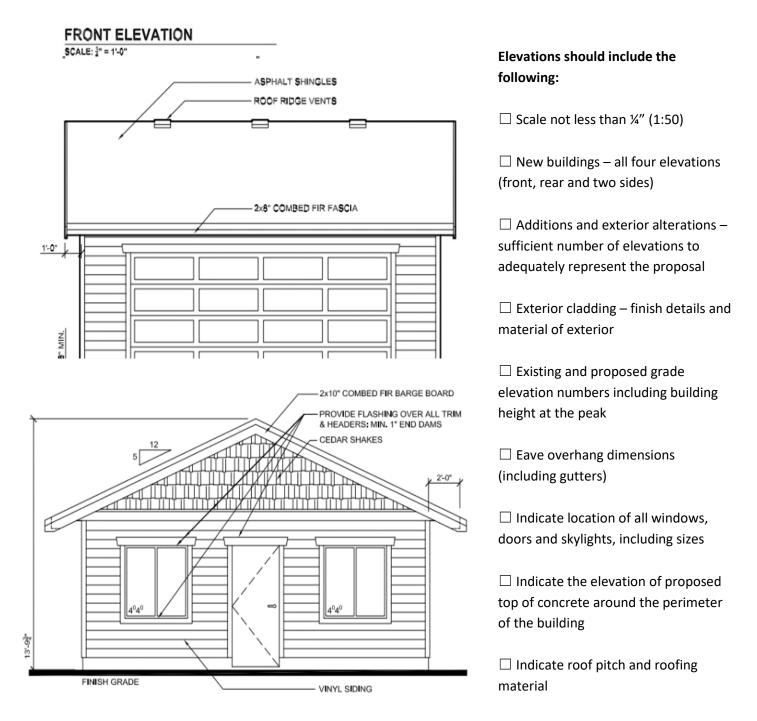
SCALE: 1" = 1'-0"

## Floor plans should include the following:

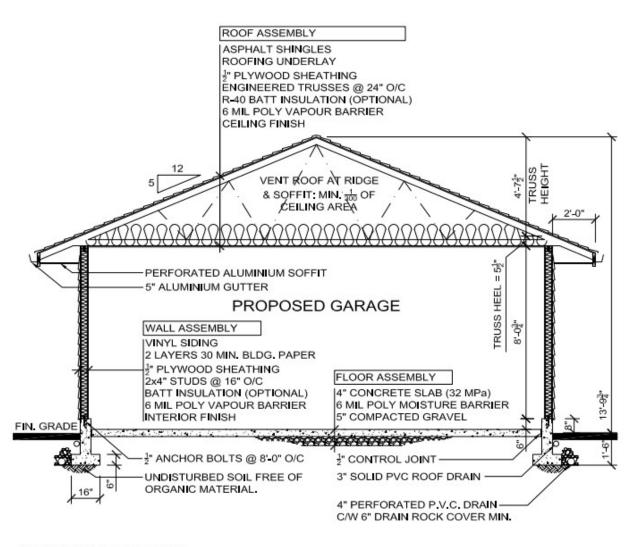
☐ Label the use of all rooms

☐ Scale not less than ¼" (1:50)
$\square$ Indicate all outside building dimensions
$\square$ Indicate all inside floor dimensions
$\square$ Indicate all door and window sizes
$\square$ Indicate any or all plumbing fixtures
$\square$ Indicate direction, location and size of all joists, beams, lintels, girders, girder supports and trusses
☐ Clearly indicate proposed work if adding to an existing building









## CROSS SECTION

SCALE: 1" = 1'-0"

S

- ☐ Floor, wall, roof and/or ceiling assemblies
- ☐ Lintel, beam, joist and stud sizes including spacing and lumber grade
- ☐ Footing and foundation wall details
- ☐ Drain-tile specification
- ☐ Prefabricated roof trusses / laminated wood or steel beams
- ☐ Please note that buildings located within 1.2m of the property line may require additional soffit and wall protection as per section 9.10.15.5 of the BC Building Code.